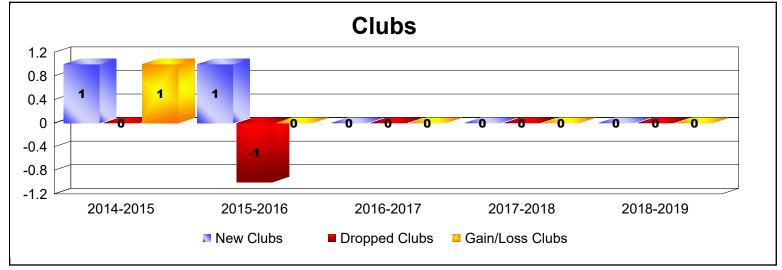
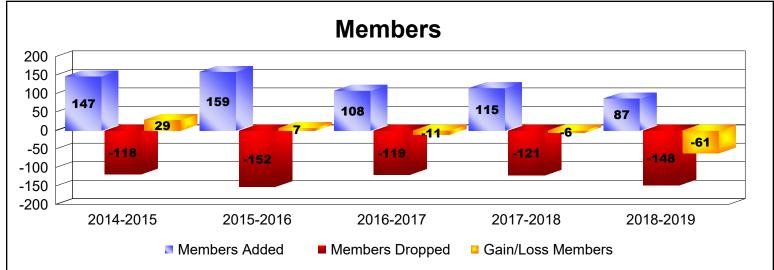
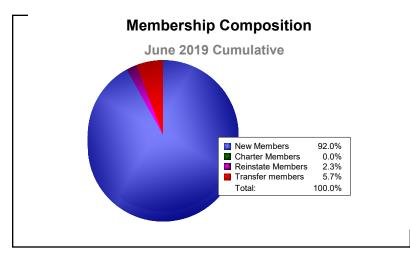
District 110BZ

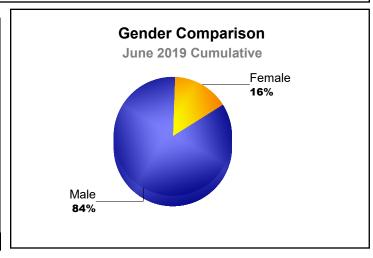
As of June 2019 Cumulative

Year	New Clubs	Dropped Clubs	Gain/ Loss Clubs	New Members	Charter Members	Reinstate Members	Transfer Members	Total Member Added	Total Members Dropped	Gain/ Loss Members
2014-2015	1	0	1	112	20	5	10	147	-118	29
2015-2016	1	-1	0	126	21	11	1	159	-152	7
2016-2017	0	0	0	100	0	5	3	108	-119	-11
2017-2018	0	0	0	110	0	1	4	115	-121	-6
2018-2019	0	0	0	80	0	2	5	87	-148	-61
Average	0	0	0	106	8	5	5	123	-132	-8









MBR0065 Page 1 of 1 10/23/2019 1:29:17PM